

Projects

<u>Lichtefeld Inc</u> > <u>Projects</u> > E and H- Electric (C.E.D.)

E and H- Electric (C.E.D.)

Office/Warehouses



Square Feet

41,000 s.f. (8,000 s.f. office)



Project Location

2900 Blankenbaker Parkway, Jeffersontown, KY. 40299



Construction Dates

March 2016 to May 2016



End User

Supply distribution warehousing


























































Property Details

This is a tenant fit up of 41,000 s.f. within a 95,000 s.f. multi-tenant building located in the Blankenbaker Distribution Center, Jeffersontown, Ky.

The office space is 8,000 s.f. and the warehouse is 32,000 square feet total. The project is a Butler building with MR-24 standing machine seamed roof system, 25 year warranty, tilt wall concrete walls, storefront glass, overhead doors, decorative canopies, all designed and built by Lichtefeld, Inc. partnered with Berry Prindle Associates.